

The TROLLEY™ E

Dimensions are for underneath side of worksurface. Product specifications are subject to change without notice. Dimensions are nominal.

MAXIMUM DIMENSIONS / WEIGHT FOR FLAT PANEL DISPLAY (EXCLUDING BASE)

- 2³/₄" D x 18 1/2" W x 14" H (70mm x 470mm x 356mm)
- Fits most monitors up to 21" diagonal or 20" widescreen
- Weight cannot exceed 21 lbs.

Shipping box dimensions and weight: 10"D x 26"W x 26"H - 32lbs

- Minimum work surface depth: 24"
- Minimum kneespace width: 25"

Middle of VESA

plate to bottom of monitor— 6¾" (171mm)

Max.

Secure using supplied locking clips.

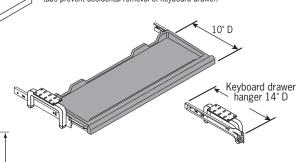
- Miniimum work surface height: 28"
- Work surface footprint: 24 1/2" W x 8½" D
- Work surface cut-out 24 3/32" W x 7 7/8" D"
- Maximum distance from center of wall mount VESA plate to bottom of monitor is 6 3/4" (171mm)

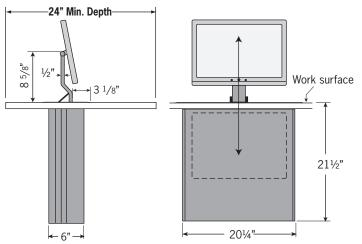


FEATURES

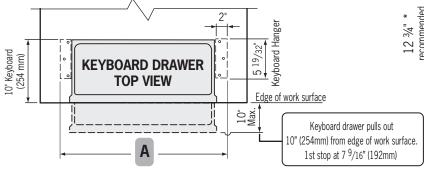


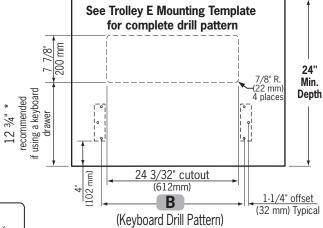
Textured black thermoformed ABS keyboard drawer features soft radius edges. Five positive inward and outward stop locations. Outward locking tabs prevent accidental removal of keyboard drawer.





Keyboard Size	Dimension A — Min. Kneespace Width	Dimension B — Keyboard Drill Pattern
22"	22" (559 mm)	18 ¹³ /16" (478 mm)
24"	25 ⁷ /8" (657 mm)	22 ¹⁹ /32" (574 mm)
27"	28 ⁵ /8" (727 mm)	25 ⁵ /16" (643 mm)
28"	29½" (749 mm)	26 ¹ /8" (663 mm)
30"	31 ⁵ /8" (803 mm)	28 ¹ /16" (712 mm)
33"	34 ⁵ /8" (879 mm)	31 ¹ / ₄ " (793 mm)
34"	35½" (902 mm)	32 ¹ /8" (815 mm)





* Note: If using a 22" width keyboard tray,

Trolley must be set back a minimum of 15".